



from the **GBIF** Task Force on

Accelerating Discovery of Biocollections Data – a Malacology Point-of-View

The Importance of **Metadata** for Discovery and Digitization

Deborah Paul, Shari Ellis iDigBio Mollusk Workshop July 2017, Newark, DE tw @idbdeb @iDigBio































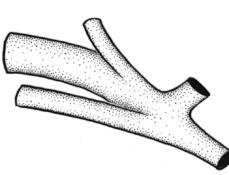


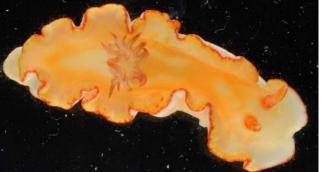
















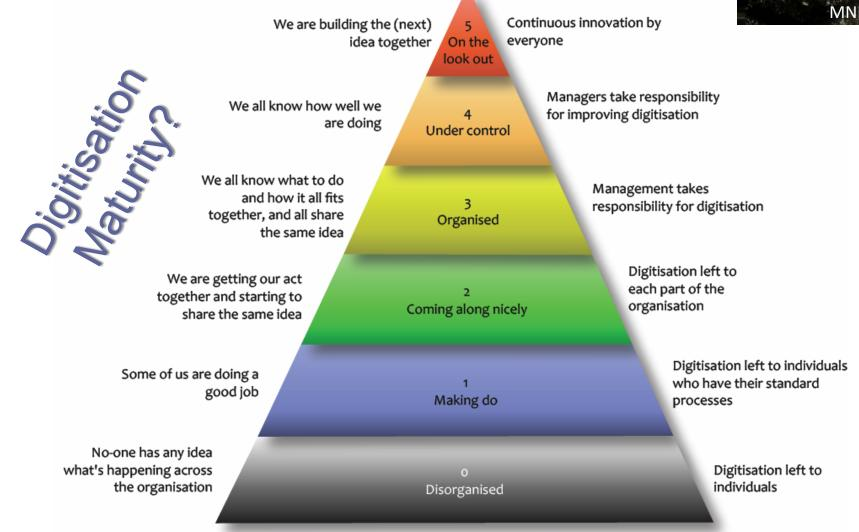


Figure 4 Digitisation maturity model





Self TF: Accelerating Discovery of Biocollections Data

#mustGoFaster! #needMetadata!

Why do this global survey?

- Look at digital readiness
- Update *current baseline*
- Identify benefits of digitization
- Document key impediments

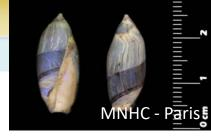


Photo by S. Masinde: GBIF TF meeting, 3 Nov 2015, Washington

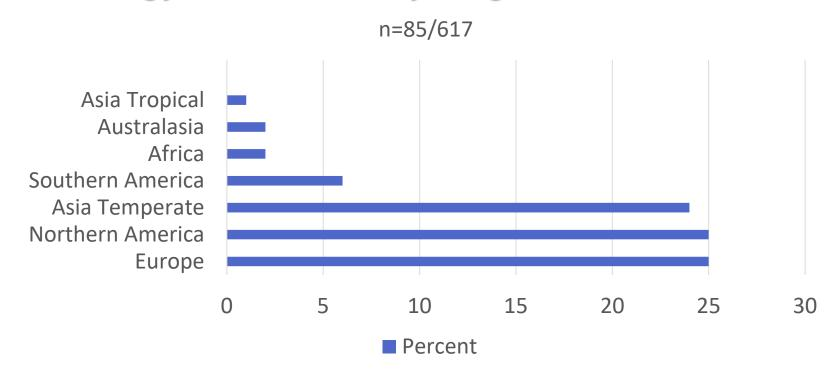
GBIF Task Force Members

- 1. Leonard Krishtalka, USA, Chair
- 2. Barbara Thiers, USA
- 3. Deborah Paul, USA
- 4. Eduardo Dalcin, Brazil
- 5. Masanori Nakae, Japan
- 6. Ian Owens, UK
- 7. Jean Ganglo, Benin
- 8. Marc Pignal, France
 - Siro Masinde, GBIF's TF Coordinator
 - Shari Ellis, Consultant to TF & iDigBio External






Respondents Saying They Have a Malacology Collection - by Region

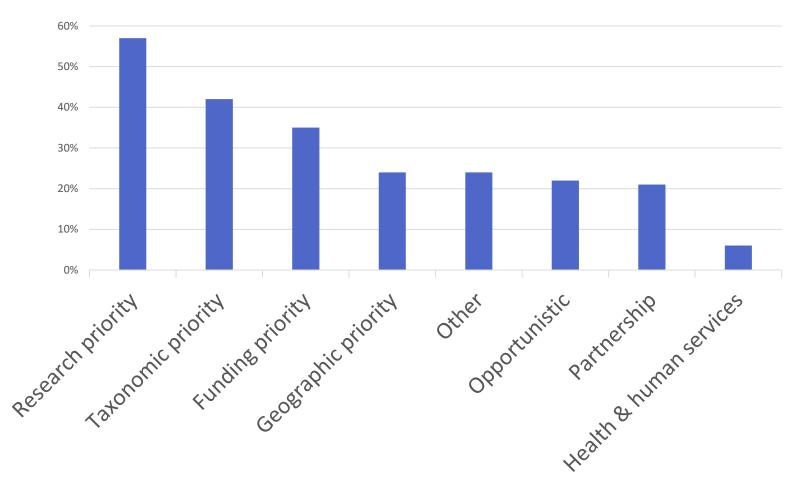


- 85/617 or 14% indicate they have a malacology collection.
- 20 of the 25 North American Collections responding are based in the US.






Setting Priorities for Digitization

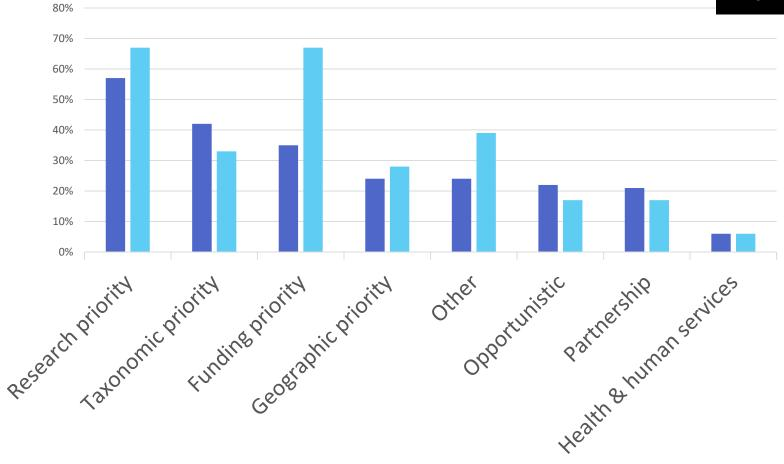


■ Percent All Malacology (n = 72)



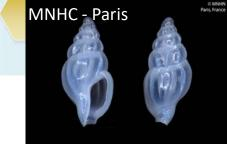
Setting Priorities for Digitization



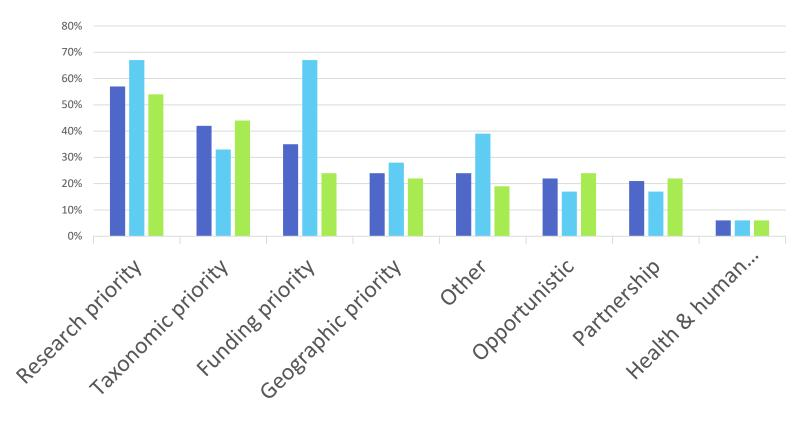


■ Percent All Malacology (n = 72)
■ Percent US Malacology (n = 18)





Setting Priorities for Digitization



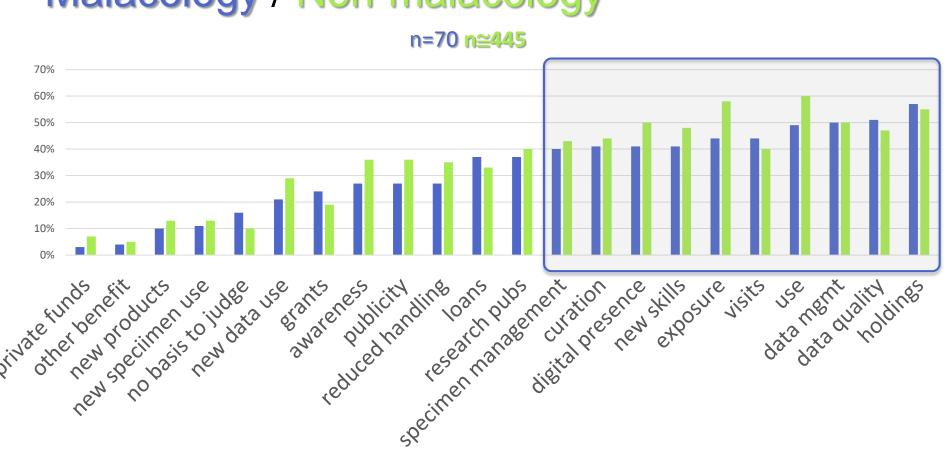
- Percent All Malacology (n = 72)
- Percent US Malacology (n =18)
- Percent Non-US Malacology (n=54)



MNIIN R04077 - Lectotype - Ammonites bonnardii d'ORBIGNY, 1843 MNHC - Paris O Mastern national d'Illasire naturelle

Reported benefits of digitization Malacology / Non-malacology

Malacology



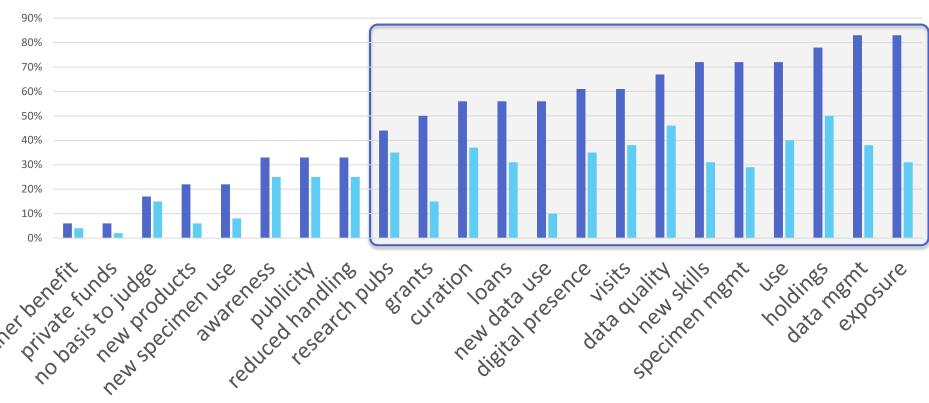
Non-Malacology





Reported benefits of digitization US Malacology / Non-US Malacology





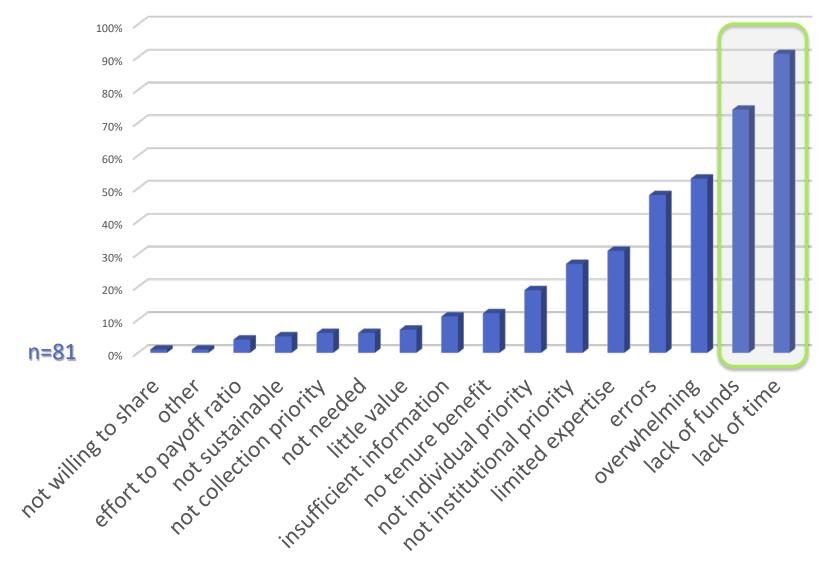
■ US Malacology Collection

Non US Malacology Collection

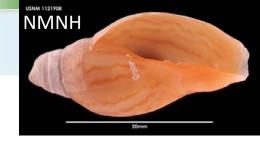




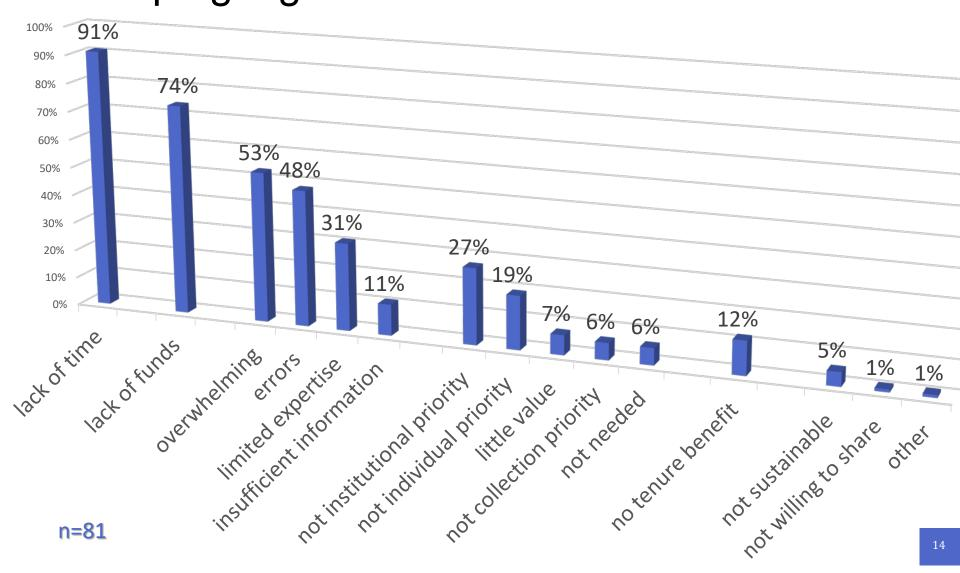
Obstacles to digitization







Grouping digitization obstacles





On overcoming obstacles - beyond lack of time and funds

Grouping obstacles to digitization

- size of task is overwhelming
- not an institutional / departmental priority, not good effort / payoff ratio, lack of perceived need, deemed not valuable or beneficial

Possible responses to consider

- A given start somewhere
- Focus on administrators and directors – provide statistics and use cases. SPNHC 2017 example.

- data has errors, limited expertise, lacking information on the digitization process
- In year 6 of the ADBC program, at least in the USA, human and online resources are now abundant.
 Spread your knowledge.






n=72

- Do not plan to digitize (n=0) Other (3%)
- New specimens (11%)
- Unique specimens (15%)
- Research needs (22%)
- Everything (92%)





What is Metadata? Why is it key?




"If data are LEGO bricks, then metadata are the shiny box and instructions. They enable discovery of your collections, your datasets, and make it possible to assess relevance for particular needs, so it pays off investing some time providing them."



Instant Up-To-Date Collections Data?
No more surveys!? (well, fewer anyway)!

How? Metadata

- From GRBio, to GBIF, TDWG, Fantastic
 Fishes and Where to Find Them*
 @iDigBio's US Collections List we're
 working on interoperable APIs but need
 Metadata to realize the dream.
- The data you provided for this workshop!
- fast, up-to-date information
- community will need to adopt / engage
- perhaps in your database, in the future
- See GBIF TF recommendations







Let's get started





idigbio.org/wiki



facebook.com/iDigBio



twitter.com/iDigBio



vimeo.com/iDigBio



idigbio.org/rss-feed.xml



idigbio.org/events-calendar/export.ics









